



# SMART 70W/90W/150W/160W/320W

A new generation of ultra-thin panels anti-glare eye protection design

### Features

New generation of ultra-thin panel, anti-glare eye protection design, no blue light, no stroboscopic
A variety of control methods are available, language control/mobile APP control/remote control/switch control

☑ Color temperature, brightness can be adjusted

- $\ensuremath{\boxtimes}$  Smart version function changes color automatically throughout the day from sunrise to dusk
- ☑ Acrylic based nano scattering plate has better light transmittance anti-oxidation ability than the same products in the market.
- ☑ It is available in two versions: Classic(2.4G Remote control) provides bright illumination, but Smart Sky allows you to set up the Light to replicate the gradually changing colors of the day so the sensation of daylight can be reproduced in settings where natural light is lacking.
- ☑ Skylight can also be widely applied in daily life. The smooth gentle light can present the viewer a better visual sense and provide the healthy lighting environment which gives user a peaceful space. Such as Reading room, Bedroom, and Living room, baby room, basements, non-windows attic etc.

☑ The lighting angle is 30 degree.Six sizes: 45x45cm,30x60cm, 60x60cm, 120x30cm, 45x90cm, 120x60cm.

# Product picture



MODEL: BB-MBD-XXXW

DATA SHEET						
Power	90W	70W	150W	160W	160W	320W
Model	BB-MBD-90W-A	BB-MBD-70W-B	BB-MBD-150W-C	BB-MBD-160W-D	BB-MBD-160W-E	BB-MBD-320W-G
Dimension(mm)	450x450x80	600x300x80	600x600x80	900x450x80	1200x300x80	1200x600x80
Net weight	2.55kg	2.45kg	3.87kg	3.91kg	3.89kg	6.99kg
Luminous Flux	9000lm	7000lm	15000lm	16000lm	16000lm	32000lm
Beam Angle	30°					
Materials	Aluminum alloy+Acrylic					
Luminous Efficacy	100lm/w					
Operation Temp	-40 to +45°C					
CCT	2700K-6500K					
CRI	90+					
Life Span	50,000 hours at 25 <sup>°</sup> C					
Voltage	100-277VAC/50-60Hz					
Driver	UL listed power supply					
Dimming	Dimmable					
Lamp Body Material	Stainless steel					
Color	White					
Cover	Acrylic					
Luminous Source	SMD LED					
IP Rating	IP 66					
PF	>0.95					
Installation	Integrated ceiling , pre-embedded , embedded					
Warranty	3 Years					

www.bbier.com

BB-MBD-XXXW

# Order information

#### Model:BB-MBD-XXXW

А	В	С	D	E	F	G	Н	I	J
Rated power	Input voltage	Control mode	Dimming	сст	CRI	LED CHIP	Beam Angle	Color	Specification
90W 70W 150W 160W 320W	Blank- 100-277VAC	language mobile APP R emote switch	Blank- Dimmable	Blank- 2700K- 6500K	Blank- Ra90+	Blank- 3030 SMD	30°	Blank- White	45x45cm 60x30cm 60x60cm 90x45cm 120x30cm 120x60cm

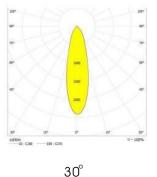
# Sdy light parameter display



Size marking:L\*W\*H


	Sky Light/Recessed (open mounting)	Size: 475*475*80mm Opening: 462*462mm		Smart dimming
	Sky Light/Integrated model (Carel type)	Size: 450*450*80mm	90W	
	Sky Light/Recessed (open mounting)	Size: 625*325*80mm Opening: 612*312mm	70W	Smart dimming
	Sky Light/Integrated model (Carel type)	Size: 600*300*80mm	1000	
	Sky Light/Recessed (open mounting)	Size: 625*625*80mm Opening: 612*612mm	150W	Smart dimming
	Sky Light/Integrated model (Carel type)	Size :600*600*80mm		
	Sky Light/Integrated model (Carel type)	Size :450*900*80mm	160W	Smart dimming
	Sky Light/Recessed (open mounting)	Size: 1225*325*80mm Opening: 1212*312mm		Smart dimming
	Sky Light/Integrated model (Carel type)	Size: 1200*300*80mm	160W	
	Sky Light/Recessed (open mounting) Size: 1225*625*80mm Opening: 1212*612mm		- 320W	Smart dimming
	Sky Light/Integrated model (Carel type)	Size: 1200*600*80mm	52000	omartumning

# Surface Of Intensity Distribution



## Application case

Skylight can also be widely applied in daily life. The smooth gentle light can present the viewer a better visual sense and provide the healthy lighting environment which gives user a peaceful space. Such as Reading room, Bedroom, and Living room, baby room, basements, non-windows attic etc.



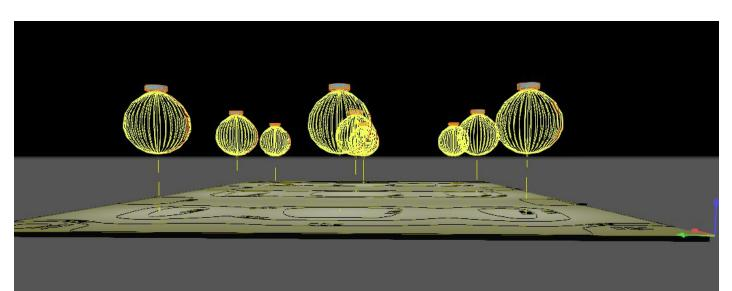
Skylight can replicate the color of the daytime automatically from 2700K-6500K when you set "circadian rhythm" on Tuya app.



# Optics

#### Tech.Support:

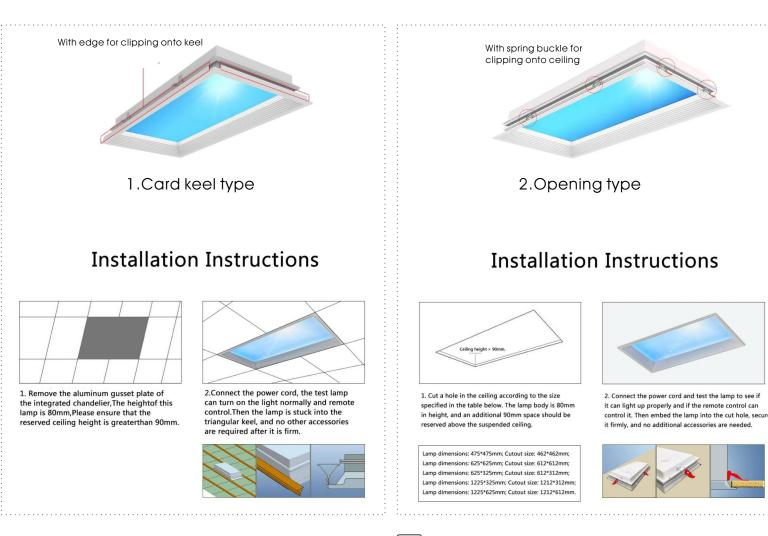
Tell us the place/L,W and usage,we have an engineer team to respond the DIALUX for lights quantity and effects, IES fils are available upon request.



www.bbier.com

**BB-MBD-XXXW** 

# Installation diagram





The luminaires are intended for indoor use

All the operations must be in the condition of power off

## Package



ltem	Packaging	Carton Size(cm)	G.W
45x45cm	1pc/CTN	53*53*11	2.8kg
60x30cm	1pc/CIN	68*38*11	2.7kg
60x60cm	1pc/CIN	68*68*11	4.2kg
90x45cm	1pc/CIN	980*53*11	4.3kg
120x30cm	1pc/CIN	128*38*11	4.5kg
120x60cm	1pc/CTN	128*68*11	7.2kg